
VACUUM CLAMPING SYSTEMS







WE GENERATE EXCITEMENT.

Since its founding by Andreas Maier in 1890, our company has lived though many exciting times. Today we are the leading manufacturer in Europe, supplying over 5,000 different products from the fields of clamping, hand tools and locks. With this extensive product range we can meet all of our customers' needs and requirements. But providing optimal quality means meeting the challenges at all levels: Expert consultation, modern team organisation, individual solutions (including special developments), flexibility in response to changing conditions, etc. And we ourselves find this so exciting that we look forward every day to shaping the market together with our employees and our customers – both now and in the future. That is something you can count on.

MANAGING DIRECTORS

> Johannes Maier Volker Göbel



THE AMF SERVICE GUARANTEE

> Assuredly on the way to the top

COMPANY HISTORY

1890 Company founded as a lock manufacturer by Andreas Maier.

1920 Product range extended to include spanners.

1928 Production line assembly of "Fellbach locks".

1951 AMF introduces clamping elements and diversifies into workpiece and tool clamping technology.

1965 Toggle clamps extend the AMF product range.

AMF catalogues are now printed in ten languages.

1975 Further specialisation into hydraulic clamping technology.

1982 Clamping and fixture systems round off AMF's clamping expertise.

1996 AMF team organisation in all sectors of the business. Quality management with certification to ISO 9001.

2001 AMF Service Guarantee for all products.

2004 Introduction of the ZPS zero-point clamping system.

2007 The magnetic clamping technology extends the AMF product range.

2009 Development and marketing of AMF Vacuum clamping technology

2012 Marking and cleaning tools included in the AMF product range.

5 Individual development

And if the product you need doesn't exist? Just ask us: We will find the best solution for you — whether it is a special version or a completely new development.

4 Warranty

We stand by our high quality standards. We handle customer complaints very liberally and without red tape — whenever possible even after the end of the warranty period.

3 Guaranteed quality standard

AMF stands for manufacturing in-house with the utmost care. A tradition we have upheld since 1890- and naturally for many years now with a modern quality management system to ISO 9001.

2 Short delivery times

AMF's finished goods inventory with over 5,000 items guarantees a delivery readiness of 98%. You can also count on each warehouse item you order being shipped to you on the same day.

1 Service from genuine experts

"Different tasks, different solutions. In AMF's professional product range, you can find the right solution quickly and reliably:

either from your local dealer or with help from the specialists in our teams. A phone call is all it takes."

E Made in Germany

It goes without saying that our range of products is developed and manufactured by our team of employees in Germany.





THE MOST IMPORTANT MATTER ON THE SUBJECT OF VACUUM CLAMPING TECHNOLOGY FROM AMF

4 - 5

8 - 9


10

11

AMF VACUUM CLAMPING PLATES



ADAPTER PLATE, RUBBER ADAPTER PLATE, ALUMINIUM



SURFACE-MOUNTED BLOCK



ROTARY VANE VACUUM PUMP LIQUID SEPARATOR



ACCESSORIES







THE MOST IMPORTANT ON THE SUBJECT OF VACUUM CLAMPING TECHNOLOGY

WHAT IS A VACUUM?

A vacuum is the state in a space which is free of matter. In practice, we already call it a vacuum when the air pressure in a space is less than that of the atmosphere.

UNITS OF MEASUREMENT USED

The most common units are the pascal and the bar.

- > 100 Pa = 1 hPa
- > 1 hPa = 1 mbar
- > 1 mbar = 0.001 bar

VACUUM CLAMPING SYSTEMS

Vacuum clamping systems are used above all in the wood, plastics and non-ferrous metals industries for quick, simple machining; they are compatible with CNC machine tools. Here vacuum technology is used in connection with special handling systems, for example in order to fix an aluminium plate and machine it from all sides. This increases productivity and cost-effectiveness: the fixing does not cause any damage to the workpiece, and no laborious, time-consuming aligning of the workpiece is required. The latest clamping systems allow attachments of various sizes and shapes to be exchanged in a very short time, thus facilitating flexible handling of a wide range of workpiece shapes.

WHAT DOES VACUUM CLAMPING MEAN?

In vacuum clamping, an underpressure is generated under the workpiece being clamped, i.e. a pressure differential is created which presses the workpiece against the clamping plate. Thus the workpiece is not, as one might think, actually "sucked", but is rather pressed against the vacuum table. The sliding force of the workpiece depends on its surface structure, the pressure differential and the area on which the vacuum acts. The larger this area is, the better the holding forces

WHY DOES A VACUUM GENERATE A HOLDING FORCE?

All surfaces of an object are subjected to an even pressure of approx. 1 bar by the surrounding atmosphere. The integrated Venturi nozzle or an external vacuum pump then removes some of the air from under the workpiece being held, thus removing part of the pressure load on that surface. What remains is a one-sided pressure on the top surface of the workpiece, whose size depends on the degree of the vacuum. Generally it is 0.7 - 0.8 bar. This means, for example, that a vacuum of 200mbar (absolute pressure) is generated. The pressure differential acting on the workpiece is therefore 800mbar (approx. 0.8 kp/cm²). The size of the clamping force is then only dependent on the clamping area.

GENERAL INFORMATION

- > During workpiece machining, check the operating vacuum continually on a pressure gauge.
- > For heavy-duty cutting, always secure the workpiece with stops.
- > Only ever use sharp tools which are suited to the material being machined.
- > In particular with small machining areas, keep the machining forces as small as possible, e.g. through the use of small grinding diameters at high speeds.
- > Before workpiece machining, check that the workpiece is located securely.

FORMULA FOR DETERMINING THE RETAINING FORCE

> Force (F) = Pressure (P) x area (A)

Example for order no. 374504 (400 mm x 600 mm):

Vacuum plate 40 cm x 60 cm = 2400 cm²

Calculation of the retaining force (F) in Newtons (N): 2400 cm^2 (A) x 9.3 N/cm^2 (P) (pressure difference) = 22320 N

Conversion:

100 N ~ 10 ka

22320 N ~ 2230 kg retaining force (theoretical value)






THE BENEFITS OF AMF VACUUM CLAMPING TECHNOLOGY



> The AMF vacuum clamping plate can be operated using compressed air and the integrated Venturi nozzle, or with an external vacuum pump.



> The height-adjustable eccentric stops > Easy positioning of workpieces by absorb the sliding forces, and can be adjusted individually to the workpiece height.



fastening with stop pins. These also absorb the sliding forces.



> Irregularities in the workpiece surface are compensated for by the sealing cord. The workpiece contour can be represented optimally using the grid pattern on the plate.



> Lateral grooves allow the vacuum clamping plate to be fastened to a baseplate or onto the machine table using AMF clamps No. 6325.



> Fixtures can be positioned on the vacuum clamping plate with a precision of ±0.01 mm using one locating pin and one diamond pin each.



> The compressed air escapes into the machine chamber on the back of the vacuum plate. The suctioned liquid (eq. cooling lubricant) can flow of through the same outlet.



> Depending on the size of the clamping plate, workpieces can be clamped using more than one suction point. This can also be used to clamp multiple workpieces - even different



> For efficient changing of the vacuum clamping plate, it can be used in combination with the AMF "Zero-Point" clamping system. This minimises setup times and increases machine runtime.



Vacuum clamping plate, grid 12.5

No. 7800

Vacuum clamping plate, grid 12.5

Included in scope of supply:

- Baseplate made of aluminium
- Integrated Venturi nozzle
- Sound absorber
- Vacuum meter
- Shut-off valve
- 6 eccentric stops
- 2 m pneumatic hose
- Plug-in nipple for compressed air connection
- 10 m sealing cord Ø 4 mm



| Order no. | Operating pressure [bar] | max. vacuum [%] | Number of suction points | L | В | H ±0,1 | R | Weight [Kg] |
|--------------|--------------------------|-----------------------|--------------------------|-----|-----|--------|------|----------------|
| 375717 | 3,5 - 4,5 | 93 | 1 | 150 | 150 | 40 | 12,5 | 1,0 |
| 375733 | 3,5 - 4,5 | 93 | 3 | 200 | 300 | 40 | 12,5 | 6,0 |
| 375758 | 3,5 - 4,5 | 93 | 9 | 300 | 400 | 40 | 12,5 | 12,0 |
| 375774 | 3,5 - 4,5 | 93 | 9 | 400 | 400 | 40 | 12,5 | 16,0 |
| 375790 | 3,5 - 4,5 | 93 | 9 | 400 | 600 | 40 | 12,5 | 24,0 |

Design:

The vacuum plate has grooves and suction points on its upper side. By inserting the sealing cord, one or more fields can be defined for the desired workpiece size. All suction points are interconnected. Easy positioning via holes for stop pins or lateral, height-adjustable eccentric stops.

Lateral grooves or fastening holes allow the vacuum clamping plate to be fastened to a baseplate (e.g. machine table).

Fixture plates can additionally be fixed using a sword or locating pin. It is also no problem to integrate the vacuum clamping plate into the AMF "Zero-Point" clamping system size K20 (see the AMF catalogue "Zero-Point Systems").

Application:

The workpieces being machined are clamped through generation of a vacuum by means of the integrated Venturi nozzle technology (included in scope of supply) or with an external vacuum pump. By means of individual grid allocation it is also possible to clamp and machine multiple, different workpieces at the same time.

Typical applications are milling and grinding operations.

The vacuum clamping plate is ready to use right away – all of the necessary components are included in the scope of supply.

Advantage:

- The AMF vacuum clamping plate can be operated using compressed air and the integrated Venturi nozzle, or with an external vacuum pump.
- Cost savings through use of the Venturi nozzle
- Low compressed air consumption, thus low operating costs

 Example: 1 m³ of compressed air costs 0.0078 €. At an average consumption of 40 l/min, this corresponds to 0.0187 €/h.
- Multiple suction points, thus flexible grid allocation and clamping of multiple parts possible
- Vacuum plates can be combined with each other
- High holding forces
- Universal use
- High coefficient of friction allows secure clamping of unmachined workpiece surfaces
- Sealing cords compensate for small irregularities in the workpiece surface
- Distortion-free, vibration-free five-sided machining

Note:

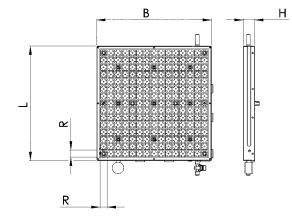
Operate only with dried, filtered, non-lubricated compressed air! Venturi nozzle useable up to 60 °C. Max. Suction volume against atmosphere: 21.8 l/min.

Operating pressure for max. suction volume flow: 3.5 - 4.0 bar.

Please observe the installation instructions 7800

On request:

Special dimensions are possible.



Accessories and Recommendations



1



No. 7800AMG, page 8

No. 7800APA, page 9

No. 7800VP, page 11





Vacuum clamping plate, grid 25

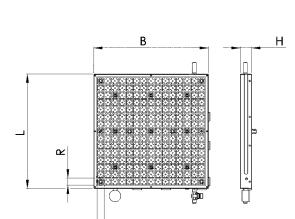
No. 7800

Vacuum clamping plate, grid 25

Included in scope of supply:
- Baseplate made of aluminium

- Integrated Venturi nozzle
- Sound absorber
- Vacuum meter
- Shut-off valve
- 6 eccentric stops
- 2 m pneumatic hose
- Plug-in nipple for compressed air connection
- 10 m sealing cord Ø 4 mm





R

| Order no. | Operating pressure [bar] | max. vacuum [%] | Number of suction points | L | В | H ±0,1 | R | Weight [Kg] |
|--------------|--------------------------|-----------------------|--------------------------|-----|-----|--------|----|----------------|
| 375105 | 3,5 - 4,5 | 93 | 1 | 150 | 150 | 40 | 25 | 1,0 |
| 374470 | 3,5 - 4,5 | 93 | 3 | 300 | 200 | 40 | 25 | 6,0 |
| 374488 | 3,5 - 4,5 | 93 | 9 | 300 | 400 | 40 | 25 | 12,0 |
| 374496 | 3,5 - 4,5 | 93 | 9 | 400 | 400 | 40 | 25 | 16,0 |
| 374504 | 3,5 - 4,5 | 93 | 9 | 400 | 600 | 40 | 25 | 24,0 |

Design:

The vacuum plate has grooves and suction points on its upper side. By inserting the sealing cord, one or more fields can be defined for the desired workpiece size. All suction points are interconnected. Easy positioning via holes for stop pins or lateral, height-adjustable eccentric stops.

Lateral grooves or fastening holes allow the vacuum clamping plate to be fastened to a baseplate (e.g. machine table).

Fixture plates can additionally be fixed using a sword or locating pin. It is also no problem to integrate the vacuum clamping plate into the AMF "Zero-Point" clamping system size K20 (see the AMF catalogue "Zero-Point Systems").

Application:

The workpieces being machined are clamped through generation of a vacuum by means of the integrated Venturi nozzle technology (included in scope of supply) or with an external vacuum pump. By means of individual grid allocation it is also possible to clamp and machine multiple, different workpieces at the same time.

Typical applications are milling and grinding operations.

The vacuum clamping plate is ready to use right away – all of the necessary components are included in the scope of supply.

Advantage:

- The AMF vacuum clamping plate can be operated using compressed air and the integrated Venturi nozzle, or with an external vacuum pump.
- Cost savings through use of the Venturi nozzle
- Low compressed air consumption, thus low operating costs
- Example: 1 m³ of compressed air costs 0.0078 €. At an average consumption of 40 l/min, this corresponds to 0.0187 €/h.
- Multiple suction points, thus flexible grid allocation and clamping of multiple parts possible
- Vacuum plates can be combined with each other
- High holding forces
- Universal use
- High coefficient of friction allows secure clamping of unmachined workpiece surfaces
- Sealing cords compensate for small irregularities in the workpiece surface
- Distortion-free, vibration-free five-sided machining

Note:

Operate only with dried, filtered, non-lubricated compressed air! Venturi nozzle useable up to 60 °C. Max. Suction volume against atmosphere: 21.8 l/min.

Operating pressure for max. suction volume flow: 3.5 - 4.0 bar.

Please observe the installation instructions 7800.

On request:

Special dimensions are possible.



Adapter mat, rubber

No. 7800AMG Adapter mat, rubber



| Order | Dimension | Material thickness ±0.2 | Weight |
|--------|-----------|-------------------------|--------|
| no. | [mm] | [mm] | [g] |
| 375485 | 150x150 | 4 | 110 |
| 375014 | 300x200 | 4 | 275 |
| 375022 | 300x400 | 4 | 550 |
| 375030 | 400x400 | 4 | 780 |
| 375048 | 400x600 | 4 | 1100 |


Application:

- 1. The sealing cord is placed in the grid of the vacuum clamping plate. It goes up to the end of the area to be worked on in the workpiece.
- 2. The adapter mat is placed onto the vacuum clamping plate.
- 3. Holes are made in the adapter mat within the marked clamping surface over a wood plate with a 3-5 mm diameter hole punch. The location of the holes must be in the area of the grid cuts of the vacuum clamping plate.
- 4. The workpiece to be worked on is placed on it and fixed using the adjustable eccentric stops.

Advantage:

- The good coefficient of friction offers especially good resistance against the displacement forces that arise during processing.
- The adapter mat can be cut into up to 2 mm deep without problem.
- If the same contours are used, the adapter mat can be reused almost any number of times, since it does not undergo wear.





ANDREAS MAIER GmbH & Co. KG · Phone: +49 711 5766-196 · Web: www.amf.de



Adapter plate, aluminium

No. 7800APA
Adapter plate, aluminium



| Order | Dimension | Material thickness ±0.1 | Weight |
|--------|-----------|-------------------------|--------|
| no. | [mm] | [mm] | [Kg] |
| 375097 | 150x150 | 10 | 0,6 |
| 374876 | 300x200 | 10 | 1,6 |
| 374892 | 300x400 | 10 | 3,3 |
| 374900 | 400x400 | 10 | 4,4 |
| 374918 | 400x600 | 10 | 6,6 |


Application:

- 1. The sealing cord is placed in the grid of the vacuum clamping plate. It goes up to the end of the area to be worked on in the workpiece.
- 2. The adapter plate is screwed to the vacuum clamping plate.
- 3. The workpiece to be worked on is placed on it.
- 4. The workpiece is fixed using the adjustable eccentric stops.

Advantage:

- The adapter plate can be overcut by up to 2 mm (elimination of cuts).
- $\mbox{\sc Preferred}$ uses are for processing thin sheet metal, foils, boards and even paper.







Surface-mounted block

No. 7810AB

Surface-mounted block

The following are supplied as standard:

- Surface-mounted block from aluminium, grid 12.5 x 12.5 mm
- 3 eccentric stops with fixing screws
- 1 m sealing cord Ø 2.0 mm



| Order | max. vacuum | Number of suction points | L | В | Н | Weight |
|--------|-------------|--------------------------|----|----|----|--------|
| no. | [%] | · | | | | [g] |
| 375626 | 93 | 1 | 78 | 78 | 40 | 600 |

Design:

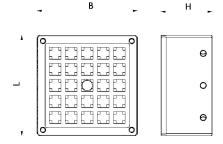
The surface-mounted block has grooves and a suction point on its upper side. The grid spacing is 12.5 mm. The field size is individually defined by inserting the sealing cord. The surface-mounted block is placed directly over a suction point on the vacuum clamping plate no. 7800. The underside is equipped with a sealing cord \emptyset 2.0 mm.

Application:

The use of surface-mounted blocks allows openings for finishing. Workpieces can be through-bored without the vacuum clamping plate or the component itself being damaged.

Note:

Please order sealing cord Ø 4.0 mm separately (OrderNo. 374512).





No. 7810APA

Adapter plate, aluminium

Suitable for surface-mounted block no. 7810AB.



| Ore | Order | Dimension | Material thickness ±0.1 | Weight |
|-----|--------|-----------|-------------------------|--------|
| | no. | [mm] | [mm] | [g] |
| 4 | 127930 | 78 x 78 | 10 | 200 |

Advantage:

- The good coefficient of friction offers particularly favourable resistance to the resulting displacement forces during finishing.
- Milling down to 2 mm deep in the adaptermat is no problem.
- If the same contours are always applied, the adapter mat can be reused any number of times, since they do not suffer any wear.



No. 7810AMG

Adapter mat, rubber

Suitable for surface-mounted block no. 7810AB.



| Order | Dimension | Material thickness ±0.2 | Weight |
|--------|-----------|-------------------------|--------|
| no. | [mm] | [mm] | [g] |
| 375642 | 78 x 78 | 4 | 60 |

Advantage:

- The adapter plate can be milled down to 2 mm (millings on both sides).
- Preferred applications are the finishing of thin sheets, foils, PCBs and even paper.





Rotary vane vacuum pump and liquid separator

No. 7800VP

Rotary vane vacuum pump

Included in scope of supply:

- suction-side fine-mesh filter
- oil mist separator
- reversing valve for coarse or fine vacuum operation
- anti-vibration buffer
- initial oil fill
- without gas ballast



| Order | Vacuum | Suction performance | Motor rating | Noise level | Code | Continuous operation | Weight |
|--------|--------|---------------------|--------------|-------------|------|----------------------|--------|
| no. | [%] | [m ³ /h] | [V/Hz] | [dB (A)] | | [%] | [Kg] |
| 374991 | 99 | 15 | 230/50 | 59 | 54 | 100 | 19 |

Application:

If compressed air is present where the vacuum clamping plate is used, we recommend using the AMF rotary vane vacuum pump. It ensures reliable continuous operation of the clamping plates used. Due to its small design, the pump can be attached directly to your machine.

The AMF rotary slide vacuum pump can be used for vacuum clamping plates up to a size of approx. 4,200 cm².

Note:

Replacement oil can be ordered under order no. 428722.

On request:

Other sizes and suction performances are available on request.

No. 7800VPF

Liquid separator

included in scope of supply:

- Water separator
- Vacuum filter
- Fastening unit
- Ball valve
- Coupling plug 1/2" external thread 15 mm
- Plastic tube Ø 15 x 12 mm, length 2 m
- Coupler socket
- Double nipple



| Order | Size | Connection | Flow | Weight |
|--------|----------|------------|--------|--------|
| no. | | | [m³/h] | [g] |
| 374975 | D100x250 | 3/4" | 15 | 1610 |

Application:


The liquid separator effectively removes condensate (water) from the vacuum clamping system and so protects it from contamination.

Advantage:

- Removal of 99% of the contained liquid
- maintenance-free
- system's operation and maintenance costs are minimised
- easy to install (before the vacuum pump)

Note:

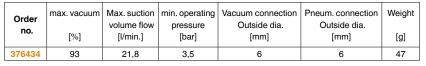
The set is supplied in the assembled state.





No. 7800VPE

Vacuum generator





Design:

Preassembled ready for connection with ball valve, vacuum suction nozzle and silencer.

Application:

External vacuum generator, pre-assembled for connecting between the compressed air system and vacuum clamping plate.

Advantage:

Very small design, universal use and economical.

No. 7800D

Sealing cord

Shore hardness: 8-13°.



| Order | Groove width | dia. | Length | Weight |
|--------|--------------|-----------|--------|--------|
| no. | [mm] | [mm] | [m] | [g] |
| 374512 | 4 | 4,0 ±0,45 | 10 | 320 |

Application:

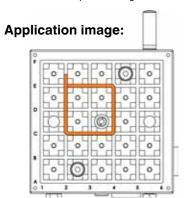
The sealing cord is inserted in the groove to delimit the clamping surface. Do not cut them off so that they are flush but let the cut ends overlap a little and push against one another. Please avoid stretching or compression of the caulking strip.

Advantage:

Multiple workpieces can be clamped, even with different sizes.

Note:

Apply the caulking strip closely to penetrations and recesses, in order to minimize tension force losses. Use in temperature range 0 $^{\circ}\text{C}$ to 60 $^{\circ}\text{C}.$



No. 7800V

Vacuum meter



| Order | Indicators area | dia. | Connection below | Weight |
|--------|-----------------|------|------------------|--------|
| no. | [bar] | [mm] | | [g] |
| 374694 | -1 0 | 40 | G1/8 | 73 |

No. 7800VD

Sealing ring

for vacuum meter

| Order | Connection | Weight |
|--------|------------|--------|
| no. | | [g] |
| 374561 | G1/8 | 0,5 |

Application:

Sealing ring is used in installation of the vacuum meter.

Subject to technical alterations.



No. 7800VDS

Vacuum pressure sensor with accessories

Electrical connection:

Cable with connector according to EN 60947-5-2, round design M 8x1, 4-pin, Cable length 0.3 m. Scope of supply consists of:

- Pressure sensor
- Vacuum hose, outer Ø 4 mm, length 30 cm
- Plug connection G1/8-4



| Order | Indicators area | Ambient temp. | Weight |
|--------|-----------------|---------------|--------|
| no. | [bar] | [°C] | [g] |
| 374520 | -1 0 | 0-50 | 80 |

Application:

The threshold values (variable: 2×10^{-2} x relative pressure) are set on the pressure sensor using teaching. If the vacuum pressure drops, the machine is switched off.

Advantage:

The vacuum pressure sensor serves to monitor the applied air pressure. If the pressure drops, the machine is switched off. This contributes decisively to process reliability.

No. 7800E

Eccentric stop, dia. 30 mm

Steel, blued.

Complete with flat-head screw.

| Order | dia. | Weight |
|--------|------|--------|
| no. | [mm] | [g] |
| 374538 | 30 | 26 |

Advantage:

Individual adjustment to the workpiece height. The sliding forces are absorbed by the stop.





No. 7800VSD

Sound absorber

Housing and absorber insert of PE.

| Order no. | Connection | Ambient temp. [°C] | Weight [g] | |
|--------------|------------|--------------------------|------------|--|
| 374579 | G1/8 | -10 - 60 | 5 | |

Application:

Can be screwed directly into the in vacuum clamping plate.

Check sound absorber regularly for fouling.









No. 908-G1/8

Screw plug

with rubber seal

| Order | Connection | Weight |
|--------|------------|--------|
| no. | | [g] |
| 374553 | G1/8 | 7 |





No. 7800VAF

Suction filter

Housing of brass, filter insert of tin bronze.

| Order | Connection | Weight |
|--------|------------|--------|
| no. | | [g] |
| 374884 | G1/8 | 2 |

Application:

The suction filter is screwed into the vacuum clamping plate.

Note:

Check suction filter regularly for fouling.





No. 7800AV

Ball-Valve

manually operated.

| Order | Connection | Hose dia. | Weight | |
|--------|------------|-----------|--------|--|
| no. | | [mm] | [g] | |
| 374587 | G1/8 | 6 | 40 | |

Application:

The hand valve is screwed into the plate directly. With O-ring seal.









No. 7800VNS

Plug-in nipple for quick coupling with cap nut DN7.2. Brass.

 Order no.
 Hose dia., outer
 Weight gl

 [mm]
 [g]

 374595
 6
 17

Advantage:

Easy connection with the pneumatic hose of the vacuum clamping plate.



No. 7800ZS

ISO 8734-4x12-A cylinder pin

Steel.

| Order | Packaging unit | Weight |
|--------|-------------------|--------|
| no. | [St] | [g] |
| 374603 | 10 | 15 |

Application:

Easy positioning of workpieces by fastening in the holes provided in the vacuum clamping plate.

Advantage:

The sliding forces are absorbed by the stop.



No. 2800W-06

Pneumatic hose

| Order | Hose dia. | Length | Weight |
|--------|-----------|--------|--------|
| no. | [mm] | [m] | [g] |
| 374611 | 6 | 10 | 300 |







No. 7800VAB

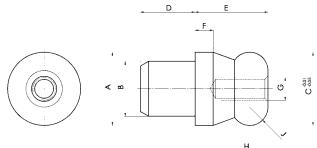
Locating pin

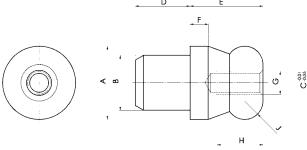
Steel.

| Order | Α | В | С | D | E | F | G | н | J | Weight |
|--------|----|----|----|----|----|---|----|----|----|--------|
| no. | | | | | | | | | | [g] |
| 374629 | 16 | 12 | 16 | 12 | 16 | 4 | M5 | 10 | R4 | 30 |

Advantage:

Quick, precise alignment of the fixtures being clamped.







No. 7800VSB

Sword pin

| Order | А | В | С | D | E | F | G | Н | J | К | Weight |
|--------|----|----|----|----|----|---|----|----|----|-----|--------|
| no. | | | | | | | | | | | [g] |
| 374637 | 16 | 12 | 16 | 12 | 16 | 4 | M5 | 10 | R4 | 4,3 | 23 |

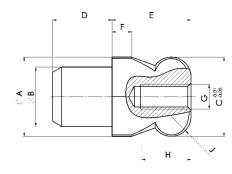
Application:

The sword pin is used for tolerance compensation (±0.01).

Advantage:

Quick, precise alignment of the fixtures being clamped.









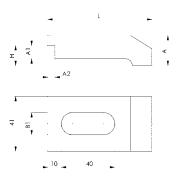
No. 6325

Clamps for machine vices

Tempering steel, blued, packaged in pairs.

| Order | B1 | L | for clamping screw | for clamping screw | for jaw width | А | A1xA2 | Н | Weight |
|-------|------|----|--------------------|--------------------|------------------|------|--------|----|--------|
| no. | | | metric | inch | | | | | [g] |
| 74682 | 16,5 | 78 | M12, 14, 16 | 1/2, 5/8 | 100 | 22,5 | 10x5,5 | 15 | 685 |















Subject to technical alterations.



WE GENERATE EXCITEMENT -

ON YOUR MOBILE
DEVICE TOO

The "Clamping technology APP" offers you an overview of AMF's exciting clamping product range. No matter whether mechanical, pneumatic, hydraulic or magnetic clamping technology, as well as vacuum and zero point clamping systems – all the products are presented in detail in this APP, and you can see the numerous application options of AMF clamping technology at a glance.

All products can be downloaded as 2D and 3D CAD models, and be conveniently imported into all standard CAD programs.

Also stay up-to-date and read our news and PDF catalogues on your mobile device.

Test it now by downloading our clamping technology APP free-of-charge from the Apple App Store or Google Play.













Terms of sale, delivery and payment

These Terms of Payment apply for companies, legal entities governed by public law and public law special funds. Our goods and services are supplied exclusively on the basis of the following conditions. Any deviating purchasing conditions of the customer not expressly recognised by us will not become part of the contract through acceptance of the order. By placing the order and accepting the goods we deliver, the customer confirms its consent to our terms and conditions.

1. Offer and contractual conclusion

All our offers are always subject to change without notice unless otherwise explicitly agreed. Our delivery contracts are based on the latest version of our catalogue. Dimension and weight values, as well as illustrations, drawings and data, are non-binding and can be changed by us at any time. Therefore, deviations cannot be ruled out and do not justify any compensation claims against us.

Orders are considered accepted only when confirmed by us in writing. If, for organisational reasons, the customer does not receive a separate confirmation upon the delivery of goods, the invoice shall also be deemed the order confirmation.

2 Prices

The prices are in EURO, ex-works, excluding VAT, packing, freight, postage and insurance. Unless otherwise agreed, our list prices valid on the day of delivery shall apply. For orders below 50 EUR goods net, we must make a minimum quantity surcharge of a 10 EURO for cost reasons.

3. Tool costs

Unless any other agreements have been reached, the tools fabricated for the purpose of executing the order shall remain our property in all cases, even if we have invoiced a tool cost component separately.

4. Payment

Unless otherwise stated on the invoice, the purchase price falls due for net payment within 30 days of the invoice date (without deduction of discount). Invoice amounts of below 50 EURO are due for payment immediately.

In case of payment default, we shall be entitled to charge default interest. The amount corresponds to our interest rate for current account credits at our main bank; the minimum however being 8 percentage points above the relevant base interest rate applied by the European Central Bank. Moreover, in case of default following written notice to the customer, we shall be entitled to cease to fulfil our obligations until payments are received.

5. No set-off

The customer can set-off only with legally confirmed or undisputed counterclaims.

6. Right of withdrawal in case of delayed acceptance or payment and insolvency

If the customer fails to accept the goods in due time, we shall be entitled to set a reasonable period of grace, after which we can dispose of the goods elsewhere and supply the customer on a reasonably longer term. Our rights to withdraw from the contract under the provisions of Section 326 BGB and demand damages for non-performance shall not be affected. If the customer fails to pay for the goods once payment is due, we shall be entitled, at the end of a reasonable period of grace we have set, to withdraw from the contract and demand the return of any goods already supplied. Section 323 BGB remains unaffected in all other cases.

If the customer applies for the opening of insolvency proceedings, we shall be entitled, prior to the ordering of security measures by the insolvency court, to withdraw from the contract and demand the immediate return of the goods.

7. Customer-specific fabrications/project fabrications (custom fabrications)

Customer-specific fabrications require binding information on design, quantity etc. in written form at the time of ordering. For manufacturing reasons, we reserve the right to supply up to 10% above or below the order quantity. Technical modifications or cancellations are subject to any costs incurred. The return of customer-specific fabrications is impossible.

8. Delivery and packaging, transfer of risk

The delivery date is non-binding; although stated to the best of our knowledge. It is subject to us receiving correct, defect-free and complete deliveries. The stated delivery dates relate to completion in the factory, starting on the day the order is accepted by us. Delivery is EXW (ex-works) in accordance with Incoterms 2010. Therefore, the costs are borne by the customer. The risk is transferred to the customer when the goods are passed to the person, company or facility nominated to execute the shipment. This applies also for partial deliveries, or if we have assumed responsibility for delivery and installation. The risk shall be transferred to the customer even in the case of delayed acceptance.

In the absence of specific shipping instructions, we shall proceed as we deem fit and without any obligation to the cheapest or most expedient method. The customer agrees that the order can also be delivered in parts, insofar as this is reasonable for the customer. We shall charge a 5 EURO processing free for shipping to third parties that we supply on behalf of the customer.

The packaging complies with the packaging ordinance. Disposable packaging shall be charged at cost price. The packaging cannot be taken back.

9. Performance impediment and/or impossibility

If we are hindered in the fulfilment of our obligation due to the onset of unforeseeable circumstances, which we are unable to avoid despite reasonable effort in relation to the nature of the circumstances (e.g. operational interruption, delay in the delivery of important raw materials, defects in the delivery), the delivery time shall be extended by a reasonable period, insofar as the supply of goods or services is not rendered unreasonably difficult or impossible.

If we have to accept that these circumstances are not only temporary, we shall be entitled to withdraw from the contract either in whole or in part.

If the supply of goods or services becomes impossible, the customer shall not be obliged to furnish its own contractual service. Section 275 BGB applies mutatis mutandis. If, however, the customer is solely or predominantly responsible for the

circumstances that led to impossibility, it shall remain under an obligation to render the return service. The same applies if this circumstance occurs at a time when the customer is behind schedule with acceptance.

10. Samples/returns

Samples shall be provided only against payment. If samples or models are provided, a credit note shall be issued with the subsequent order if the order value is 125 EURO net or more. Goods can be returned only by agreement, although custom fabrications are excluded from such return.

In the case of returns for which we are not responsible (e.g. incorrect order), we shall charge a processing fee of 10%, the minimum value, however, being 7.50 EURO.

11 Retention of title

The goods shall remain our property unless full payment of all claims and/or until the cheques provided for this purpose are honoured. The itemisation of claims in an ongoing invoice, as well as balancing the account and the recognition thereof does not affect the retention of title. The customer is entitled to sell on the retained goods during the ordinary course of business. However, the customer is not permitted to pledge the goods or transfer them by way of security. It shall assign its claim ensuing from the selling on of the retained goods to us in advance. The customer shall be entitled to collect the claim to the extent that it has fulfilled its obligations towards us. At our request, the customer shall be obliged to state third-party debtors and we shall be entitled to report this and the assignment.

12. Property rights

We reserve property rights and copyrights to all contractual documents such as drafts, drawings, calculations and cost estimates. Such documents must not be reproduced or disclosed to third parties without our consent. Any rights to patents, utility models etc. reside solely with us, insofar as such patents have not yet been filed. Our products are allowed to be replicated only with our written consent.

If objects are fabricated according to drawings or samples, the customer shall warrant that any third party property rights are not infringed by manufacture or delivery. If a third party forbids manufacture and delivery on account of property rights, we shall be entitled to stop manufacture and delivery immediately. The customer shall be obliged to reimburse us with all costs incurred and indemnify us from third party compensation claims. Compensation claims by the customer are impossible.

13. Warranty

If the customer agrees with us a particular quality of the goods, we shall base this agreement on our technical delivery specifications. If we have to deliver according to customer drawings, specifications, samples etc., the customer shall assume the risk for suitability for the intended purpose. If, after the contract is concluded, the scope of goods or services is changed at the customer's request and this impairs the quality or suitability of the goods, claims for defects on the part of the customer shall be ruled out, insofar as such impairments are caused by the customer's requests for change. The time at which the risk is transferred is decisive for the contractual state of the goods. Wear and tear of wearing parts caused by ordinary use does not constitute a defect. Claims for defects are ruled out in the following cases in particular: Unsuitable or improper use, incorrect installation and/or commissioning by the customer or third party, normal wear and tear, incorrect or negligent handling - in particular excessive use -, unsuitable equipment, replacement materials, chemical, electrochemical or electrical influences, unless such defects are caused by ourselves.

If the goods contain a defects, we shall provide, following a reasonable period of grace set by the customer, either a replacement or a repair as we deem fit. If such subsequent performance fails, the customer shall be entitled to either reduce the purchase price or withdraw from the contract. Any further warranty claims are ruled out. In case of negligible deviations from the agreed quality, no claims for defects shall be recognised.

The discovery of defects must be communicated to us immediately in writing. In the case of recognisable defects, however, within 10 days of acceptance, in the case of non-recognisable defects immediately after they become evident. The warranty is 12 months, starting with delivery of the goods ex-works.

14. Liability

With the exception of harm to life, body or health on account of a breach of duty by ourselves, our liability shall be limited to intent or gross negligence.

15. Place of fulfilment, place or jurisdiction and governing law

The place of fulfilment for all obligations ensuing from this contractual relationship is D-70734 Fellbach.

The place of jurisdiction for all legal disputes ensuing from the contractual relationship is the court responsible for the headquarters of Andreas Maier GmbH & Co. KG.

All disputes ensuing from the contract or regarding the validity thereof shall be finally decided by a court of arbitration in accordance with the Court of Arbitration Ordinance of the German Committee for Arbitration Court Procedures or the Conciliation and Arbitration Arrangement of the International Chamber of Commerce, recourse to ordinary courts of law being excluded. The legal dunning process, however, remains permissible.

German law shall govern (BGB and HGB). The applicability of the UN Convention on Contracts for the International Sale of Goods (CISG) is ruled out.

16. Severability clause

If individual provisions become legally invalid, the remaining provisions shall not be affected. The legally invalid provision shall be replaced by regulations that most closely reflect the economic purpose of the contract with reasonable consideration for the mutual interests. The publication of these Terms of Sale, Delivery and Payment renders all previous versions invalid. This does not apply for any contracts concluded prior to announcement.

VACUUM CLAMPING SYSTEMS CATALOGUE 2017

Request additional catalogues from www.amf.de



MAGNETIC CLAMPING SYSTEMS



HYDRAULIC CLAMPING SYSTEMS



"ZERO-POINT" CLAMPING SYSTEM



CLAMPING AND FIXTURE SYSTEMS



TOGGLE CLAMPS



VACUUM CLAMPING SYSTEMS




STANDARD CLAMPING ELEMENTS



HAND TOOLS



MARKING AND CLEANING TOOLS



PALLET FEED SYSTEMS



GRIPPER



LOCKS FOR DOORS AND GATES



ANDREAS MAIER GmbH & Co. KG

Waiblinger Straße 116 · D-70734 Fellbach

Phone: +49 711 5766-0 Fax: +49 711 575725 E-mail: amf@amf.de

Order no. 547414 · € 2,40